
The First Principle of Saxophone: Everything You Need to Know About the Saxophone

The saxophone is a versatile and expressive instrument that has been used in a wide variety of musical genres. From jazz to classical to pop, the saxophone has a unique sound that can add a touch of elegance or excitement to any song. If you are interested in learning to play the saxophone, the first step is to understand the first principle of saxophone.

The Parts of the Saxophone

The saxophone is made up of several different parts, each of which plays a vital role in producing sound. The main parts of the saxophone are:



1st PRINCIPLE of SAXOPHONE: Do you know

saxophone? by Charles A. Mills

★ ★ ★ ★ 4.5 out of 5 Language : English File size : 7409 KB Text-to-Speech : Enabled Screen Reader : Supported Enhanced typesetting: Enabled Word Wise : Enabled Print length : 55 pages Lending : Enabled



The body is the main part of the saxophone and it is made of brass.
The body is where the sound is produced.

- The neck is a thin tube that connects the body to the mouthpiece. The neck helps to direct the airflow into the body.
- **The mouthpiece** is a small piece that fits into the player's mouth. The mouthpiece is where the player blows air to produce sound.
- **The reed** is a thin piece of wood that vibrates when air is blown through it. The reed produces the sound of the saxophone.
- The keys are used to cover the holes in the body of the saxophone.
 The keys are pressed to change the pitch of the sound.

How to Hold a Saxophone

Holding the saxophone correctly is important for both comfort and sound production. To hold the saxophone, follow these steps:

- 1. Stand up straight with your feet shoulder-width apart.
- 2. Hold the saxophone with your left hand, with your thumb on the thumb rest and your fingers on the keys.
- 3. Place your right hand on the neck of the saxophone, with your thumb on the back of the neck and your fingers on the keys.
- 4. Adjust the height of the saxophone so that the mouthpiece is at a comfortable level for you to blow into.

How to Produce a Sound on the Saxophone

To produce a sound on the saxophone, follow these steps:

- 1. Place the mouthpiece in your mouth and blow air through it.
- 2. Press down on the key that corresponds to the note you want to play.


3. Adjust the amount of air you are blowing and the pressure you are applying to the key to change the pitch of the sound.

Tips for Beginners

If you are a beginner who is just starting to learn to play the saxophone, here are a few tips to help you get started:

- Start with a good teacher. A good teacher can help you learn the proper techniques and avoid bad habits.
- Practice regularly. The more you practice, the better you will become at playing the saxophone.
- **Be patient.** Learning to play the saxophone takes time and effort.
- Have fun! Playing the saxophone should be enjoyable, so make sure to have fun while you are learning.

The first principle of saxophone is the foundation for all saxophone playing. By understanding the different parts of the saxophone, how to hold it, and how to produce a sound, you can start your journey to becoming a saxophone player. With practice and dedication, you can learn to play the saxophone and enjoy the beautiful music that it can create.



1st PRINCIPLE of SAXOPHONE: Do you know

saxophone? by Charles A. Mills

★★★★★ 4.5 out of 5

Language : English

File size : 7409 KB

Text-to-Speech : Enabled


Screen Reader : Supported

Enhanced typesetting : Enabled

Word Wise : Enabled

Print length : 55 pages Lending : Enabled





New Translation and Critical Essays: A Comprehensive Analysis

The world of literature is constantly evolving, with new translations and critical essays emerging to shed light on classic and...



Knitting Pattern Kp190 Baby Sleeping Bags Sizes 3mths 6mths 9mths 12mths UK

This easy-to-follow knitting pattern will guide you through the process of creating a cozy and practical sleeping bag for your little one. The sleeping...